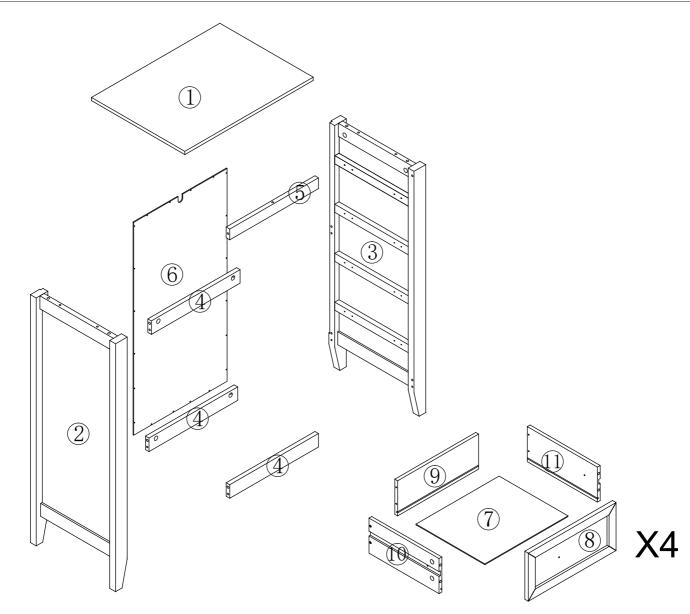


# NÖA & NANI

FAMILY FURNITURE




KARLSTAD 4DRAWER CHEST ASSEMBLY INSTRUCTIONS



# Hardware:

Letter	Piece		Number	Letter	Piece	Number
Α		6X30mm	10pcs	Н	<u> </u>	8pcs
В		6X35mm	28pcs	I	4X14mm	1pc
С		15X12mm	12pcs	J	4X16mm	4pcs
D		15X9.5mm	16pcs	K	2.5X10mm	20pcs
Е	(S) common	3X10mm	32pcs	L		8pcs
F	Mittue	4X30mm	17pcs	M	<b>©</b>	4pcs
G	©		1pc	N		1pc

# **Tools Required**



**CAUTION**: Do not use tools other than those required, as this can damage your new item.

#### **NOTE**

- Please check you have all hardware before assembling.
- If you are missing any hardware, please contact the store of purchase.
- Please ensure you have the name of the item, required hardware part and quantity.
- Please retain your receipt as proof of purchase to validate your warranty.

#### **CAUTION**

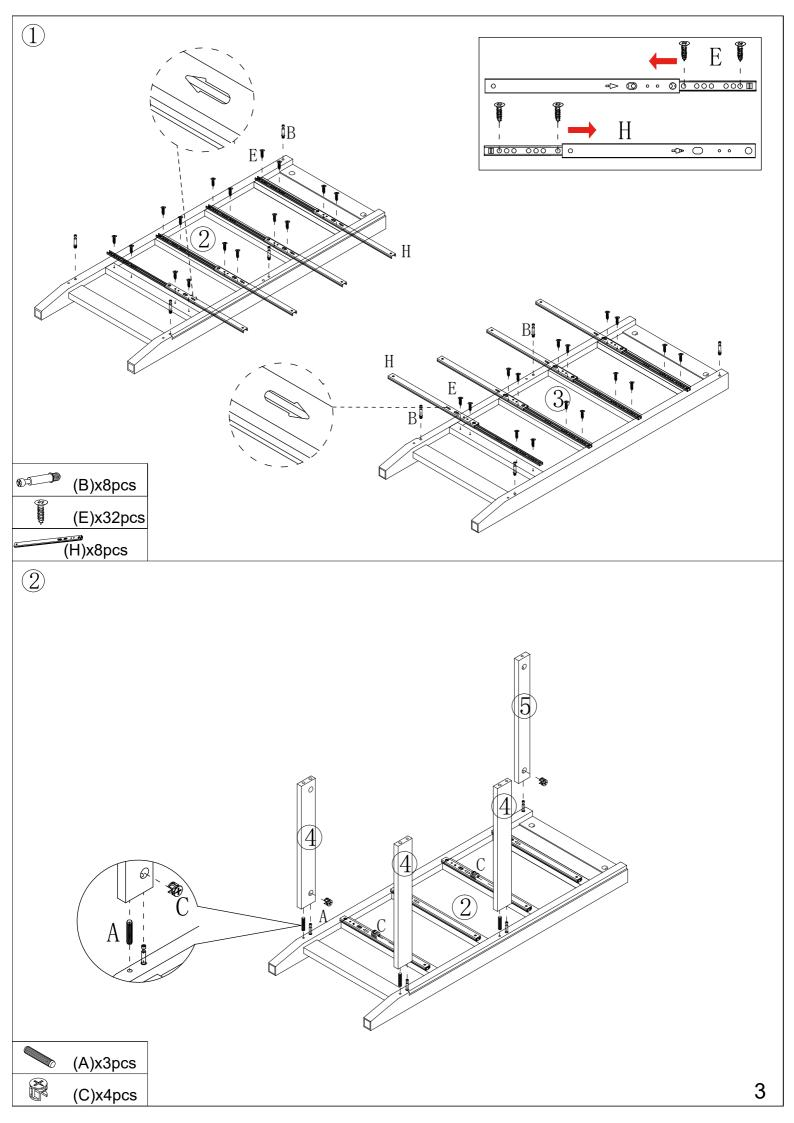
- Do not tighten screws before all screws are in the right place.
- Do not use this product unless all bolts, screws and knobs are firmly secured.
- Check that all bolts, screws and knobs are securely tightened at least every 4 months.

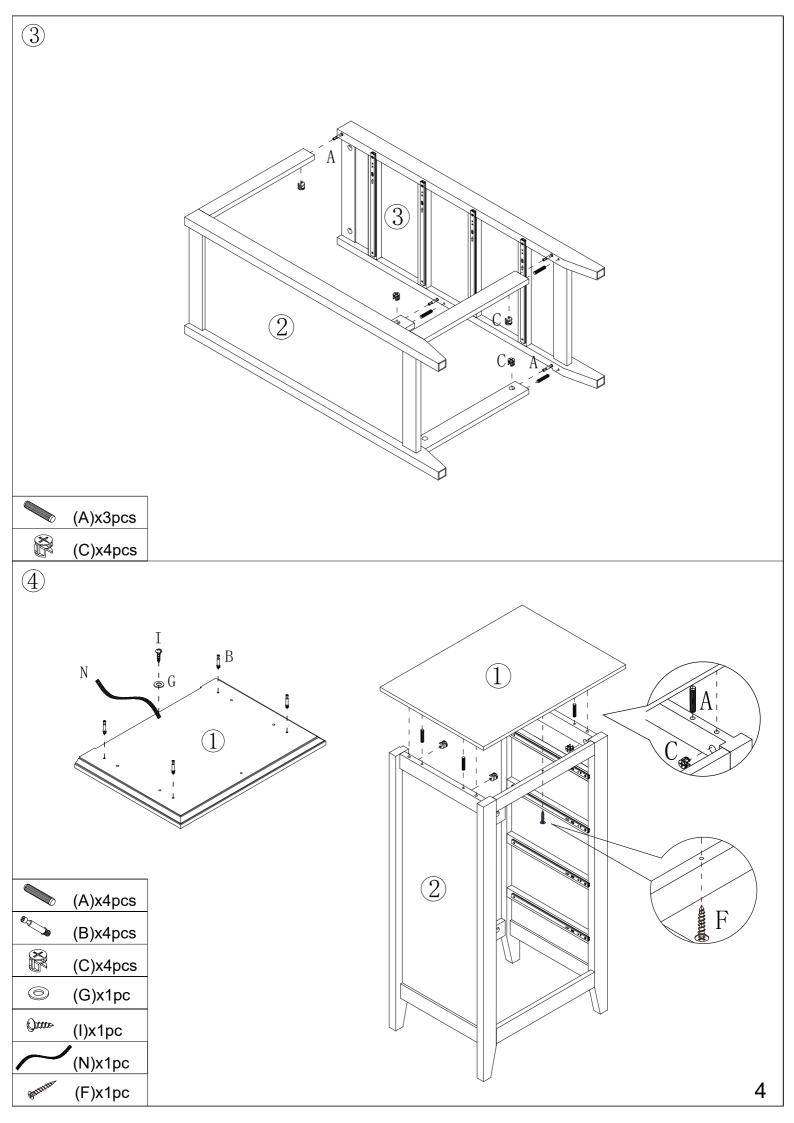
#### **WARNING**

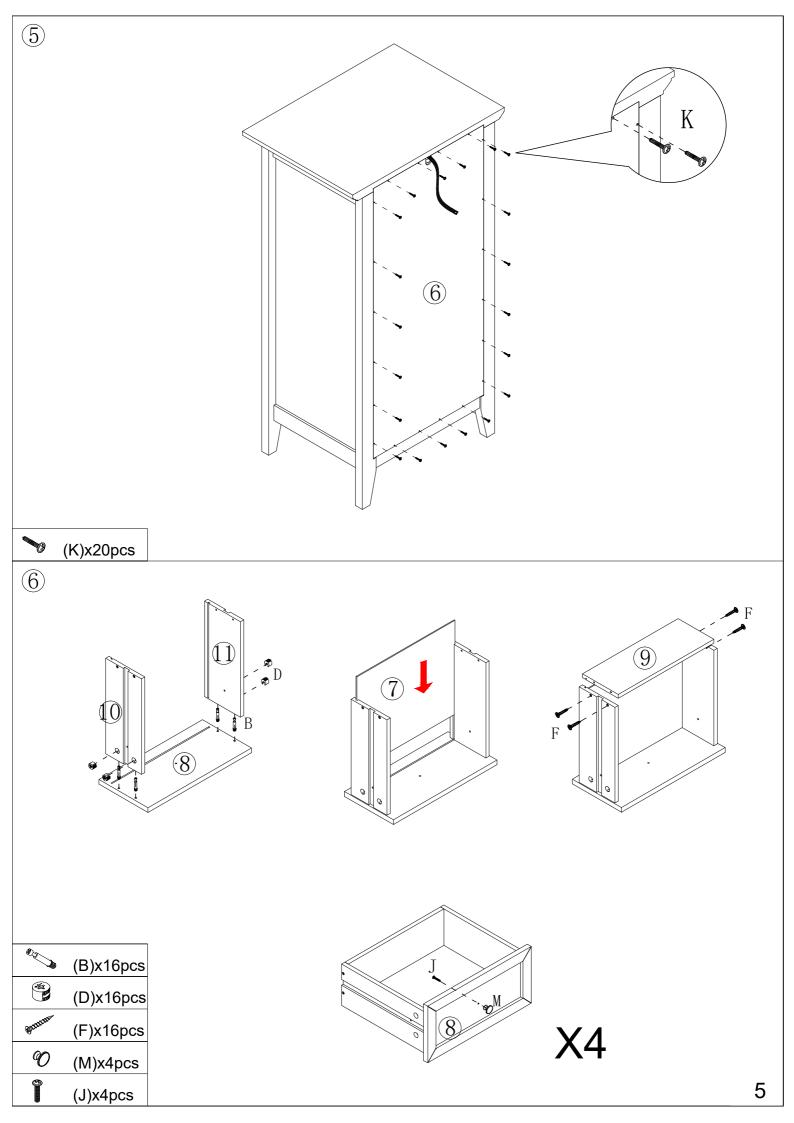
- If parts are missing, broken, damaged or worn stop using the product until all repairs are made using manufacturer authorised parts.
- Failure to follow these warnings could result in serious injury.

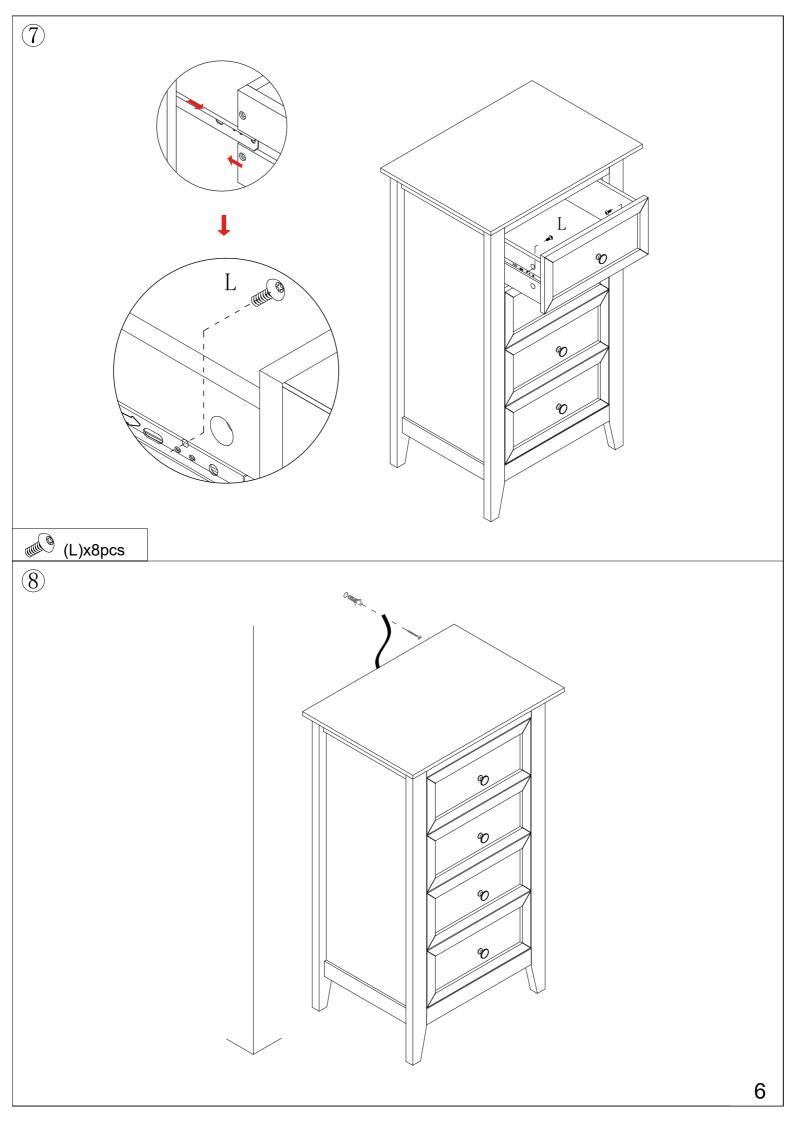
#### **DANGER**

CHILDREN MUST BE SUPERVISED.









### **Safety Information**

Please ensure the item is fully tightened and secured. We would also recommend checking the bolts of the item over time to ensure that the item is still secured correctly, this will guarantee you will be able to enjoy the product for many years to come.

#### **Return Information**

If you have any problems with the item just email us at info@noaandnani.co.uk or give us a call and we can resolve it for you, our technical team will be able to assist in helping. If you have any parts that are damaged we can replace them for you. If you do need to return the item for some reason just email us to request an RMA number and fill in the form on the next page and we can arrange the return of the goods.

# **Assembly Information**

We understand that self assembly furniture can be a pain but we try and make it as easy as possible for anyone to build, if you have found a problem with the assembly of the product or with the assembly instructions or you have comments on how we would improve them, we would love to hear from you. Just contact us either by email at productadvice@noaandnani.co.uk or by phone.

#### **Related items**

We have a matching range of items that compliment this product, just head to noaandnani.co.uk for the full selection.



www.NoaandNani.co.uk



# **Return Merchandise Authorization RMA**

Buyers Name:				
Address:				
Postal Code:				
Telephone:				
RMA Number:				
Signature:				
Number of Pa	ckages to Return:			
Collection Cha	arge Amount:			
RMA Agreemer	nt			
All goods will be returned as per request, if there are multiple packages these will all be returned. The courier will collect the amount of packages as stated. Any failure to give all the packages to the courier will result in an additional collection fee and/or a deduction from the refund total.				
Images of returned	packages included. Please tick			
important that prior couriers attempting	images?) Due to the nature of our oversized items going through the courier networks it is to booking in the collection, we can see the size of the parcels being returned. This avoids a collection and refusing to collect the goods, which means you haven't wasted time ollection not to take place.			
Failed Collection	ns .			
fee of 50% off the c	oked in and the collection fails due to no-one being at the property to give the goods back, a ollection charge will be charged. The collection will then need to booked in again and an charge will be incurred.			
IMPORTANT: Please refund will be proce	e ensure the RMA Number is clearly written on all of the packages . This will ensure the essed swiftly.			